

# **NEW MEXICO ENVIRONMENT DEPARTMENT**GROUND WATER QUALITY BUREAU



## PUBLIC INVOLVEMENT PLAN (PIP)

Facility Name: Sandia National Laboratories - Technical Area IV

**Evaporative Lagoons** 

**Facility Location:** Kirtland Air Force Base near the intersection of 9<sup>th</sup> and V

Street

Albuquerque, NM

Section 5, Township 10N, Range 04E

**County:** Bernalillo

**Responsible Party:** U.S. Department of Energy, Sandia Field Office

P.O. Box 5400

Albuquerque, NM 87185-0184

**Agency:** Ground Water Quality Bureau

Pollution Prevention Section

**GWQB Action:** Permitting - Renewal

DP-530

**Bureau Contact:** Andrew Romero, Environmental Scientist

(505) 827-0076

andrewc.romero@state.nm.us

Main bureau telephone number:

(505) 827-2900

**EFFECTIVE DATE:** May 3, 2019

**REVISION DATE:** N/A

/s/ Pamela E. Homer for Steve Pullen

Steve Pullen, Manager

**Pollution Prevention Section** 

## Element 1 – Public Involvement Plan (PIP) Overview

The New Mexico Environment Department (NMED or Department), Ground Water Quality Bureau (Bureau) has developed this PIP for the application for renewal of the Ground Water Discharge Permit for Sandia National Laboratories - Technical Area IV Evaporative Lagoons. The permit for this facility is referred to as DP-530.

The purpose of this PIP is to plan for providing public participation opportunities and information that may be needed for the community to participate in the permitting process for this facility. This PIP identifies information about the community and resources needed by the Bureau to incorporate community participation activities into the decision-making process. This PIP is developed in accordance with the Department's *Public Participation Policy* (Policy 07-13 or Policy), and incorporates the requirements of the Policy, as well as applicable regulatory and statutory public participation requirements.

This PIP implements the "elements" set forth in the Policy. Those elements include:

- 1. An overview of the Public Involvement Plan for the community affected by the activity
- Bureau contact names and contact information, specifically for Limited English Proficiency (LEP) language assistance services (e.g., translation, interpreters) or for disability accommodations
- 3. A summary of the regulatory public participation framework associated with discharge permits
- 4. A description of community/stakeholder groups based on results of a preliminary environmental justice (EJ) screening
- 5. Details about planned public outreach activities

In developing this PIP, community participation needs were assessed to ensure appropriate public outreach. This was accomplished by identifying whether there is a combination of environmental and demographic factors that may impact public participation (e.g., low income community, minority community, LEP individuals, linguistically isolated households). Because the community located near the Sandia National Laboratories - Technical Area IV Evaporative Lagoons includes a significant percentage of Spanish speakers, the Bureau will provide appropriate information in both English and Spanish.

Public involvement associated with discharge permits occurs at different stages and in different forms. Public involvement activities required by statute or regulation are mandatory and subject to statutory or regulatory deadlines. Mandatory public involvement activities and associated time requirements relevant to this PIP are noted in the *Table of Mandated Public Involvement Activities* at the end of this PIP.

The Bureau plans to conduct the public involvement activities related to the permitting process outlined in the *Table of Public Involvement Activities* below. The activity timeline and dates are tentative and subject to change.

### **Table of Public Involvement Activities**

Activity	Date
Application Notice (PN-1) See <i>Table of Mandated Public Involvement Activities</i> at the end of this PIP for details.	May 2019
Placement of a hardcopy of the PIP in the local NMED office: NMED District I Office 121 Tijeras Ave. NE, Suite 1000 Albuquerque, NM 87102-3400 (505) 222-9500	May 2019
Notice of availability of draft permit and fact sheet (PN-2) See Table of Mandated Public Involvement Activities.	Within 60 days of determining the application is technically complete.  Date to be determined.

All notices for upcoming meetings or hearings will include a statement that any person who requires assistance, an interpreter, or an auxiliary aid to participate in the process may contact a specifically identified Department person to request those services. Requested interpretation services during the meeting and accommodations or services for persons with disabilities will be arranged to the extent possible.

This PIP is a "living" document that may be amended for numerous reasons, including the consideration of public comments and feedback.

### **Element 2 – Bureau Contact Information**

## **PIP Specific Contacts**

The Bureau contact for this discharge permit is:

Andrew Romero NMED Ground Water Quality Bureau P.O. Box 5469 Santa Fe, New Mexico 87502-5469 505-827-0076 andrewc.romero@state.nm.us

### Non-English Language Speaker Assistance

All public notices will contain a statement that non-English speakers may call the Bureau contact listed above and request language assistance in order to learn more about this permit or the

permitting process. Arrangements may be made for document translation or interpretation related to the permitting process as necessary and as resources allow.

#### **Individuals with Disabilities Assistance**

All public notices will contain a statement that disabled individuals may call the Bureau contact listed above and request assistance needed to participate in activities associated with the permitting process.

The following information will be provided in public notices so that hearing-impaired callers can contact the Bureau and ask questions about the activity or proceeding: Toll-free numbers are available for TDD or TTY users to access the New Mexico Relay network (for deaf or hearing-impaired callers), 1-800-659-1779; TTY users: 1-800-659-8331.

#### Websites

Outreach materials and notices will include links to the following website, where the Bureau's public notices and PIP information are posted:

Ground Water Quality Bureau – <a href="https://www.env.nm.gov/gwqb/public-notice/">https://www.env.nm.gov/gwqb/public-notice/</a>

# Element 3 – Regulatory Framework for Public Participation Related to the Permitting Process

The public participation regulatory framework associated with the permitting process is identified in the *Table of Mandated Public Involvement Activities* at the end of this PIP. The Table identifies activities subject to statutory or regulatory deadlines, the associated regulatory requirements, and the associated dates or time periods.

# Element 4 – Description of Community/Stakeholder Groups Based on the EJSCREEN

## **EJSCREEN Summary**

To provide for adequate public participation opportunities and meaningful involvement of persons in the permitting process, the affected communities must first be identified, informed about proposed environmental actions affecting the community, and invited to share their comments and concerns. The EJSCREEN tool developed by the U.S. Environmental Protection Agency (EPA) helps identify communities that are low income, have minority populations, and have limited English proficiency that may benefit from a variety of approaches for notification and outreach communication. This information is used to help plan for the community's involvement in the public process for environmental activities or actions. In addition to the EJSCREEN results, the Bureau may consider additional information such as the U.S. Census Bureau website or NMED's EJ Mapping Tool.

The Bureau considers the affected community to be those persons living within a 4-mile radius of the discharge site. The results of the EJSCREEN American Community Survey (ACS) Summary Report (attached to this PIP) are summarized in the table below.

**EJSCREEN Results for the Affected Community** 

Total population	75,281
Total number of households	30,204
Percentage minority population	63%
Percentage Hispanic population	48%
Percentage of the population by race	Population reporting one race: White: 67% Black: 4% American Indian: 7% Asian: 3% Pacific Islander: 0% Some Other Race: 15%
Total number of persons greater than the age of five who speak English "less than very well"	9,153
Percentage of persons greater than the age of five who speak English "less than very well"	13%
Total number of linguistically isolated households	2,177
Percentage of linguistically isolated households (Total number of linguistically isolated households ÷ total number of households X 100)	7.2%
Languages by percentage in linguistically isolated households	Spanish:
Percent linguistically isolated population, New Mexico*:	5.4%
Per capita income	\$22,636
Per capita income, USA**	\$29,979

<sup>\*</sup> U.S. Census Bureau. 2011-2015 American Community Survey 5-Year Estimates, Table S1602. Limited English Speaking Households. <a href="https://factfinder.census.gov/bkmk/table/1.0/en/ACS/15">https://factfinder.census.gov/bkmk/table/1.0/en/ACS/15</a> 5YR/S1602/0400000US35 (date of access: 7/26/2018).

The EJSCREEN results indicate that for the affected community the proportion of the population with limited English proficiency (LEP) is significant. The Bureau has therefore performed a LEP assessment for the community and attaches that assessment to this PIP.

<sup>\*\*</sup> U.S. Census Bureau. 2015 American Community Survey 1-Year Estimates, Table S0201. Selected Population Profile in the United States. <a href="https://factfinder.census.gov/bkmk/table/1.0/en/ACS/15\_1YR/S0201/0100000US">https://factfinder.census.gov/bkmk/table/1.0/en/ACS/15\_1YR/S0201/0100000US</a> (date of access: 7/26/2018).

Because the affected community has a significant percentage of persons with difficulties communicating in English, the Bureau will consider the language and communication needs of this community when conducting public outreach and participation activities. To accomplish this the Bureau will provide the same information in <u>Spanish</u> as in English in public comment notices, public meeting notices, and other announcements (e.g., radio broadcasts, brochures, signs, postcards) and will strive to make public participation efforts as inclusive as possible within the Bureau's budget and time limitations. See Element 5 for more specifics on the public outreach and participation activities.

## Element 5 – Detailed Actions and Outreach Activities with the Affected Public

Public involvement activities required by statute or regulation for this permitting action are listed in the *Table of Mandated Public Involvement Activities* at the end of this document.

## **Public Participation – Outreach Activities**

The Bureau will conduct the following outreach activities during this permitting process:

- Placement of this PIP on the Bureau website and in nearby NMED field office
- Postal mailing and email notices
- Newspaper notices
- Notice posted on NMED website
- Fact sheets

Newspapers utilized in the notification process include:

- Statewide circulation (English): Albuquerque Journal
- Local circulation (English and Spanish): Albuquerque Journal Bernalillo County

Local, state, and federal government agencies, tribal entities, and land grant officials will be notified about the permitting process. A list of the agencies and officials notified can be provided upon request.

Indian Tribes, Pueblos and Nations will be notified about the permitting action through the contacts maintained by the Indian Affairs Department at the following URLs:

http://www.iad.state.nm.us/apaches.html http://www.iad.state.nm.us/navajo.html http://www.iad.state.nm.us/pueblos.html

Timelines and methods for submitting public comments are specified in the *Table of Mandated Public Involvement Activities*. Final discharge permit documents will be available from the Bureau's contact identified in Element 2 of this PIP.

## Postal Mailing or E-Mailing of Notices to Persons on the Facility-Specific Mailing List

The Bureau solicits the names and contact information of interested parties with all public notices. The Bureau maintains those names on a Facility-Specific Mailing List and provides the individuals with information about regulatory activities for the facility. Individuals, organizations, and other interested parties are added to the mailing list as requested. All public notices will contain a statement directing interested individuals to contact the Bureau contact for this permit if they want to be added to the facility specific mailing list.

Other means of outreach such as fliers announcing public comment periods and/or public meetings or hearings may be posted in locations throughout the community (e.g., local businesses, schools, libraries) and on the Department's website, at the Bureau's discretion after consideration of public interest and input.

#### **Attachments**

- LEP Assessment
- A copy of the EJSCREEN ACS Summary Report, and a map showing the area evaluated

## **Table of Mandated Public Involvement Activities**

Activity	Dates
Application Notice (PN-1): The first notice of the Bureaus receipt of the permit application – applicant's obligations at 20.6.2.3108.B – Bureau's obligations at 20.6.2.3108.E NMAC	Within 30 days of the department deeming the application administratively complete
<ul> <li>Newspaper ads (PN-1<sup>1</sup> synopsis in English and Spanish) - Applicant obligation</li> <li>NMED website         https://www.env.nm.gov/gwqb/public-notice/     </li> <li>Notice to government agencies</li> <li>Notice to interested parties</li> </ul>	
Permit Notice (PN-2): Notice to the public of the availability of a draft permit and fact sheet for a 30-day review and comment period – the notice will outline the process for requesting a public hearing – obligation at 20.6.2.3108.H through J NMAC	Within 60 days of the department determining the application is technically complete and drafting a permit.
<ul> <li>NMED website         https://www.env.nm.gov/gwqb/public-notice/     </li> <li>Newspaper ads</li> <li>Notification of interested parties</li> <li>Notice to government agencies</li> <li>Notice to Indian Tribes, Pueblos and Nations</li> </ul>	
Public Hearing Notice (if required): Upon the Department's determination that there is substantial public interest in the permit – obligation at 20.6.2.3108.L NMAC. Notice includes information on how to participate in the hearing, and how to request an interpreter or auxiliary aid if needed.	Notice of the hearing shall occur at least 30 days prior to the hearing.
<ul> <li>NMED website         <ul> <li>https://www.env.nm.gov/gwqb/public-notice/</li> </ul> </li> <li>Newspapers</li> <li>Notice to interested parties</li> <li>Notice to government agencies</li> <li>Notice to Indian Tribes, Pueblos and Nations</li> </ul>	

\_

<sup>&</sup>lt;sup>1</sup> Suitable for display, the abbreviated format of the PN-1 synopsis does not contain all the information provided by a full public notice, e.g., language assistance or non-discrimination information.

## **Limited English Proficiency (LEP) Assessment**

Facility: Sandia National Laboratories - Technical Area IV Evaporative Lagoons, DP-530

## Factor 1: The Number and Proportion of LEP Individuals Eligible to be Served or Likely to be Encountered in Community of Concern

See Public Involvement Plan (PIP), Table of EJSCREEN Results for the Affected Community.

#### Conclusions:

- 1. The number of LEP individuals (persons over the age of 5 who speak English "less than very well" in the affected community) is 9,153.
- 2. The percentage of LEP individuals in the affected community is 13%.
- 3. The percentage of linguistically isolated households is 7.2%, which is greater than the statewide average.
- 4. Spanish is the predominant non-English language spoken by LEP persons.
- 5. Historical participation: No one has requested to be placed on a facility-specific mailing list. A review of the administrative record for this facility indicates limited public interest/participation overall during the past 10 years. The review found a limited record of participation by the LEP community.

## Factor 2: Frequency with which LEP Individuals Might Come in Contact with the Program

Contact with the discharge permitting process primarily occurs when a permit application is under review. The GWQB provides notice to the public and encourages participation. Individuals may participate by requesting information, submitting comments on draft permits, requesting hearings, and taking part in hearings. Some permits generate considerable public interest, but participation is low for most permits. Historical participation in permitting activities for this facility is summarized under Factor 1.

#### Conclusion:

LEP participation and overall public interest in this facility have been limited historically. Based on this record, the Bureau considers the potential for LEP contact with the permitting process to be "infrequent."

## Factor 3: Nature and Importance of the Activity or Service Provided by the Program

The permitting activity is deemed by the GWQB to be "important" to NMED, the impacted community, and the State of New Mexico. The permitting activity is important to NMED because the permit establishes site-specific requirements that must be met to ensure protection of public health and groundwater quality and provides a means to enforce those requirements. The permitting activity is important to the impacted community because poorly-operated waste treatment facilities have the potential to pose a public nuisance and adversely affect the quality of life of people living in the vicinity of the facility. The permitting activity is important to the State of New Mexico

Page | 8 Template Version 2019-02-12 because establishment of effective permits ensures that discharges will not impact the State's limited groundwater resources and that waste disposal is conducted in a consistent manner throughout the State.

### Conclusion:

The GWQB considers the permitting activity "important" to NMED, to the state as a whole, and to the impacted community.

### Factor 4: Resources Available to NMED for LEP Services and Associated Costs

For outreach to LEP communities associated with this permit action, NMED employs an in-house Spanish translator/interpreter and utilizes a phone interpretation service to assist during direct communication between LEP individuals and NMED staff. The costs of newspaper publication of public notice in Spanish and of interpretive services for a public meeting or hearing are being incorporated into the Bureau's budget, to the extent possible. Fees collected from the permittee in accordance with the schedule at 20.6.2.3114 NMAC are not sufficient to cover these costs.

## Conclusion:

The Bureau can accommodate the costs of the LEP services identified in this plan. If additional services are requested, the budgetary implications will be reviewed.

## **LEP Services Plan:**

The Bureau plans to:

- 1. Translate the Public Notice Two (PN-2) and any subsequent public notices into Spanish and publish in a paper serving the local community.
- 2. Provide interpretive services at any public meeting or public hearing, if requested.
- 3. Interact with members of the LEP community using certified interpreters, when needed.

The Bureau will consider requests from members of the affected community for additional LEP services.



## **EJSCREEN ACS Summary Report**



Location: User-specified point center at 35.032913, -106.542793

Ring (buffer): 4-mile radius

Description:

Summary of ACS Estimates	2012 - 2016
Population	75,281
Population Density (per sq. mile)	1,752
Minority Population	47,743
% Minority	63%
Households	30,204
Housing Units	33,827
Housing Units Built Before 1950	2,262
Per Capita Income	22,636
Land Area (sq. miles) (Source: SF1)	42.97
% Land Area	99%
Water Area (sq. miles) (Source: SF1)	0.23
% Water Area	1%

			. , .
	2012 - 2016 ACS Estimates	Percent	MOE (±)
Population by Race			
Total	75,281	100%	956
Population Reporting One Race	72,304	96%	3,254
White	50,474	67%	976
Black	3,243	4%	473
American Indian	5,082	7%	662
Asian	2,317	3%	451
Pacific Islander	97	0%	192
Some Other Race	11,091	15%	500
Population Reporting Two or More Races	2,977	4%	199
Total Hispanic Population	36,495	48%	893
Total Non-Hispanic Population	38,786		
White Alone	27,538	37%	550
Black Alone	2,812	4%	312
American Indian Alone	4,249	6%	419
Non-Hispanic Asian Alone	2,259	3%	451
Pacific Islander Alone	95	0%	192
Other Race Alone	407	1%	287
Two or More Races Alone	1,426	2%	199
Population by Sex			
Male	37,755	50%	565
Female	37,526	50%	501
Population by Age			
Age 0-4	5,833	8%	238
Age 0-17	17,417	23%	362
Age 18+	57,864	77%	492
Age 65+	9,181	12%	192

**Data Note**: Detail may not sum to totals due to rounding. Hispanic population can be of any race. N/A means not available. Source: U.S. Census Bureau, American Community Survey (ACS) 2012 - 2016 ·

April 05, 2019 1/3



## **EJSCREEN ACS Summary Report**



Location: User-specified point center at 35.032913, -106.542793

Ring (buffer): 4-mile radius

Description:

	2012 - 2016 ACS Estimates	Percent	MOE (±)
Population 25+ by Educational Attainment			
Total	49,527	100%	544
Less than 9th Grade	3,933	8%	189
9th - 12th Grade, No Diploma	4,300	9%	196
High School Graduate	12,867	26%	279
Some College, No Degree	16,447	33%	241
Associate Degree	4,336	9%	160
Bachelor's Degree or more	11,980	24%	334
Population Age 5+ Years by Ability to Speak English			
Total	69,448	100%	791
Speak only English	44,310	64%	569
Non-English at Home <sup>1+2+3+4</sup>	25,138	36%	454
<sup>1</sup> Speak English "very well"	15,985	23%	333
<sup>2</sup> Speak English "well"	3,921	6%	232
<sup>3</sup> Speak English "not well"	3,424	5%	265
⁴Speak English "not at all"	1,808	3%	334
3+4Speak English "less than well"	5,231	8%	335
2+3+4Speak English "less than very well"	9,153	13%	346
Linguistically Isolated Households*			
Total	2,177	100%	140
Speak Spanish	1,954	90%	140
Speak Other Indo-European Languages	55	3%	58
Speak Asian-Pacific Island Languages	143	7%	62
Speak Other Languages	25	1%	22
Households by Household Income			
Household Income Base	30,204	100%	203
< \$15,000	6,406	21%	182
\$15,000 - \$25,000	5,224	17%	180
\$25,000 - \$50,000	7,974	26%	185
\$50,000 - \$75,000	4,424	15%	136
\$75,000 +	6,177	20%	204
Occupied Housing Units by Tenure	5,	20,0	201
Total	30,204	100%	203
Owner Occupied	13,524	45%	168
Renter Occupied	16,680	55%	203
Employed Population Age 16+ Years	10,000	33 /0	203
Total	59,562	100%	666
In Labor Force	36,445	61%	484
Civilian Unemployed in Labor Force	3,163	5%	184
Not In Labor Force	23,117	39%	325
	20,117	0070	020

Data Note: Datail may not sum to totals due to rounding. Hispanic population can be of any race. N/A means not available. Source: U.S. Census Bureau, American Community Survey (ACS) \*Households in which no one 14 and over speaks English "very well" or speaks English only.

April 05, 2019 2/3



## **EJSCREEN ACS Summary Report**



Location: User-specified point center at 35.032913, -106.542793

Ring (buffer): 4-mile radius

Description:

	2012 - 2016 ACS Estimates	Percent	MOE (±)
pulation by Language Spoken at Home*			
cal (persons age 5 and above)	65,681	100%	869
English	41,615	63%	901
Spanish	19,162	29%	751
French	202	0%	81
French Creole	N/A	N/A	N/A
Italian	N/A	N/A	N/A
Portuguese	N/A	N/A	N/A
German	298	0%	70
Yiddish	N/A	N/A	N/A
Other West Germanic	N/A	N/A	N/A
Scandinavian	N/A	N/A	N/A
Greek	N/A	N/A	N/A
Russian	N/A	N/A	N/A
Polish	N/A	N/A	N/A
Serbo-Croatian	N/A	N/A	N/A
Other Slavic	N/A	N/A	N/A
Armenian	N/A	N/A	N/A
Persian	N/A	N/A	N/A
Gujarathi	N/A	N/A	N/A
Hindi	N/A	N/A	N/A
Urdu	N/A	N/A	N/A
Other Indic	N/A	N/A	N/A
Other Indo-European	318	0%	21
Chinese	165	0%	86
Japanese	N/A	N/A	N/A
Korean	151	0%	130
Mon-Khmer, Cambodian	N/A	N/A	N/A
Hmong	N/A	N/A	N/A
Thai	N/A	N/A	N/A
Laotian	N/A	N/A	N/A
Vietnamese		2%	480
Other Asian	1,203 215	0%	138
Tagalog	262	0%	159
Other Pacific Island			N/A
Navajo	N/A N/A	N/A N/A	N//
Other Native American			N/A
Hungarian	N/A	N/A	N/A N/A
Arabic	N/A	N/A	28:
Hebrew	367 N/A	1%	28: N//
African		N/A	
	N/A	N/A	N/A
Other and non-specified	1,594	2%	201
Total Non-English	24,066	37%	1,252

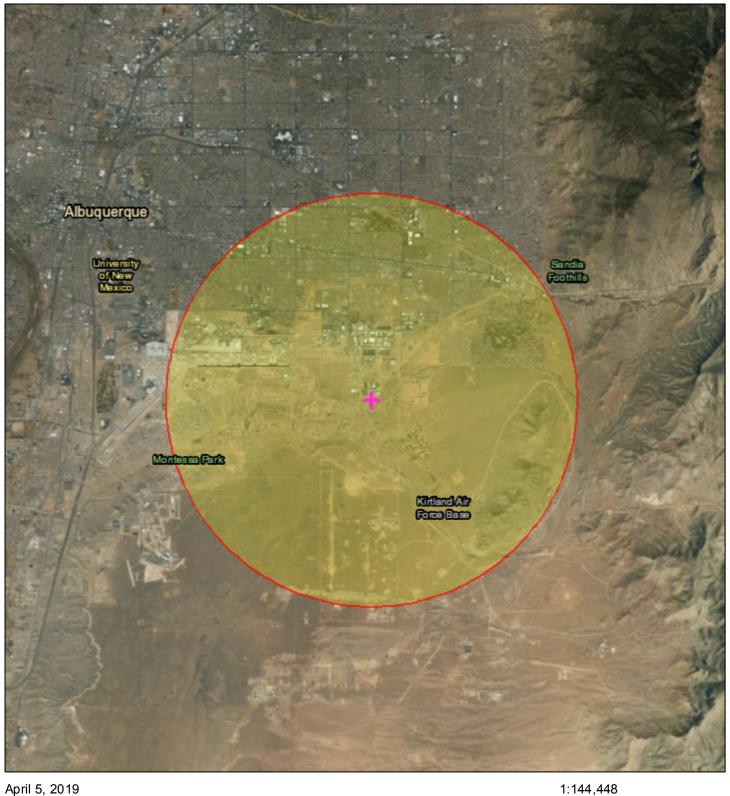
Data Note: Detail may not sum to totals due to rounding. Hispanic popultion can be of any race.

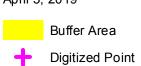
N/A means not available. Source: U.S. Census Bureau, American Community Survey (ACS) 2012 - 2016.


\*Population by Language Spoken at Home is available at the census tract summary level and up.

April 05, 2019 3/3

## Sandia National Laboratories, Tech Area IV Evaporative Lagoons (DP-530)







Esri, HERE, Gamin, © OpenStreetMap contributors, and the GIS user community

Source: Esri, DigitalGlobe, GeoEye, Earthstar Geographics, CNES/Airbus DS, USDA, USGS, AeroGRID, IGN, and the GIS User Community